

COMMUNITY HEALTH 20 NEEDS ASSESSMENT 22

CHATTANOOGA-HAMILTON COUNTY HOSPITAL AUTHORITY D/B/A



SOUTHSIDE 3800 TENNESSEE AVE, STE 124 CHATTANOOGA, TN 37409 DODSON AVENUE 1200 DODSON AVE. CHATTANOOGA, TN 37406 PREMIER HEALTH 251 N. LYERLY ST, STE 300 CHATTANOOGA, TN 37404

COMMUNITY HEALTH NEEDS ASSESSMENT

Chattanooga-Hamilton County Hospital Authority

D / B / A

Erlanger Community Health Centers

Southside 3800 Tennessee Avenue, Suite 124 Chattanooga, TN 37409

> **Dodson Avenue** 1200 Dodson Avenue Chattanooga, TN 37406

Premier Health 251 N. Lyerly Street, Suite 300 Chattanooga, TN 37404



AUGUST 2022

Table of Contents

Section A: Profile	Page 3
Section B: CHNA Process, Methods and Information	Page 6
Section C: Update on 2019 Priorities	Page 9
Section D: Service Area Description	Page 12
Section E: Community Health Status	Page 16
Section F: Erlanger Community Health Research	Page 21
Section G: Community Input/Town Hall Results	Page 33
Section H: Community Health Priorities 2023-2025	Page 37
Appendix	Page 40

Section A: Hospital Profile

<u>Overview</u>

Erlanger Health System is a non-profit health system that includes six hospitals in Tennessee and North Carolina. Four of Erlanger's hospitals are located in Hamilton County, Tennessee. These include the region's only academic medical center, **Erlanger Medical Center**, which is affiliated with the University of Tennessee College of Medicine.

Erlanger was founded in 1891. Throughout its history, Erlanger has grown to meet diverse needs. It also supports the education and training of physicians, nurses, pharmacists, physical therapists, and hospital chaplains. It is now the center of one of the nation's largest non-profit health systems.

Erlanger's **Community Health Centers (ECHC)** operate as a three-site, Federally Qualified Health Center (FQHC) that provide essential primary care, specialty medicine, and other essential health services on a sliding fee scale to medically underserved residents of the Chattanooga area. Services are provided regardless of a patient's ability to pay.

The core services of ECHC are provided by a team of board-certified or board-eligible pediatricians, internal medicine specialists, nurse practitioners and dentists who focus on comprehensive primary care and specialty services. The medical team also facilitates access to emergency care and hospitalization at Erlanger Medical Center.

Providers also provide same-day appointments and telemedicine services to meet urgent health care needs.

ECHC also provides social support services such as insurance counselling and the Women, Infant and Children's (WIC) Program. They provide onsite pharmacy services in cooperation with CVS. ECHC also provides programs like disease management including diabetes management, wellness programs, smoking cessation, COVID-19 testing, dental care, and more.

Services are accredited by the Joint Commission on Accreditation of Healthcare Organizations (JCAHO).

Mission, Vision and Values

Erlanger's culture for care and community flow from its statements of Mission, Vision & Values, as follows:

<u>Mission</u>

We compassionately care for people.

<u>Vision</u>

Erlanger is a nationally acclaimed health system anchored by a leading academic medical center. As such, we deliver the highest quality, to diverse populations, at the lowest cost, through personalized patient experiences across all patient access points. Through innovation and growth, we will sustain our success and spark economic development across the Chattanooga region.

<u>Values</u>

Our values define who we are and how we act as stakeholders, individually and collectively. We believe values in action create the culture we desire.

Excellence

We distinguish ourselves and the services we provide by our commitment to excellence, demonstrating our results in measurable ways.

Respect

We pay attention to others, listening carefully, and responding in ways that demonstrate our understanding and concern.

Leadership

We differentiate ourselves by our actions, earning respect from those we lead through innovation and performance.

Accountability

We are responsible for our words and our actions. We strive to fulfill all of our promises and to meet the expectations of those who trust us for their care.

Nurturing

We encourage growth and development for our staff, students, faculty and everyone we serve.

Generosity

We are giving people. We give our time, talent and resources to benefit others.

Ethics

We earn trust by holding ourselves to the highest standards of integrity and professional conduct.

Recognition

We value achievement and acknowledge and celebrate the accomplishments of our team and recognize the contributions of those who support our mission.

It is not by accident that our values form *E.R.L.A.N.G.E.R.* Our values represent who we are, what we do, and our aspirations for the future.

Leadership

Erlanger is led by volunteer trustees who devote their time, skills, and experiences to guide the health system forward.

Erlanger is officially the Chattanooga-Hamilton County Hospital Authority. Six of its trustees are appointed by the County Mayor. The area Legislative Delegation to the Tennessee General Assembly appoints four. The Erlanger Chief of Staff, who is elected by the medical staff, also serves as a trustee.

Erlanger Board of Trustees:	Appointed by:
Sheila C. Boyington, Chair	County
Vice Chair (Currently Vacant)	TBD
Vicky B. Gregg, Secretary	County
R. Phillip Burns, MD	County
H. Kennedy Conner	County
John F. Germ	Legislative Delegation
Warren McEwen, CPA	County
Linda Moss Mines	Legislative Delegation
Mitchell Mutter, MD	County
Christopher Poole, MD	Chief of Staff
Lemon Williams	Legislative Delegation

In accordance with Section 330(k)(3)(H) of the Public Health Service Act, ECHC is governed by its own Board of Trustees. The Community Health Centers' board must consist of at least nine members, of which the majority must be patients. Non-patient board members represent the community served by the health centers and should be selected by nature of their expertise in relevant subject areas.

Representation

	Representation
Ken Jones - Board Chair	Community User
Rosemary Geiger - Board Vice-Chair	Community User
Darwin Blandon	Community User
Sheril Varghefse	Community User
Rosemary Porter	Community User
Quintin Alford	Community User
Warren McEwen	Erlanger Health System
Mitch Mutter, MD	Erlanger Health System
Henry Hoss	Community User
Lemon Williams	Erlanger Health System
Tracy England	Community User
Roxana Velazquez	Community User

ECHC Board of Trustees

Section B: CHNA Process, Methods and Information

CHNA Leadership

Development of this 2022 Community Health Needs Assessment was led and supported by a team of Erlanger executives and clinicians. We express appreciation to the following team members.

2022 CHNA Committee:

Amanda Berry, BSN, RN, Quality and Data Analytics Coordinator, Erlanger Western Carolina Hospital Amanda Dermott, MBA, Administrative Fellow Andrea Goins, DO, Children's Hospital at Erlanger Brandon Gibson (*), Strategic Financial Analyst Brenda Reece, Executive Assistant, Erlanger Bledsoe Hospital Charles R. Woods, MD, CEO, Chief Medical Officer, Children's Hospital at Erlanger Julia Friedman, Pharmacy Manager, Erlanger East Hospital Kelly Ann Woods (*), Chief Operating Officer, Community Health Center Martin McKay, MSH, MBA, Senior Strategic Planner, CHNA Committee Chair Monique Matheny, Accreditation Coordinator, Erlanger Western Carolina Hospital Shannon Lamoureux, Administrator Office Supervisor, Erlanger Western Carolina Hospital Stephanie Boynton, CEO, Erlanger Western Carolina Hospital and Erlanger Bledsoe Hospital Steve Burkett, Vice President, Planning, Strategy, Business Development, Teresa Bowleg, Director of Operations and Associate Chief Nursing Officer, Erlanger Western Carolina Hospital Wynne Brady, Executive Assistant, Children's Hospital at Erlanger

(*) Note – Not employed as of August 31, 2022.

To provide research, facilitation, and coordination support for the CHNA effort, Erlanger contracted with The Johnson Group, a Chattanooga-based marketing agency with more than 35 years of experience in health care research and strategic planning, and with extensive community health needs assessment experience.

The staff members primarily responsible for working on the Erlanger project were:

Natalie Allen, Account Executive Tarah Grow, Research Support Nikole Lee Saylors, Research Support Bill Stiles, Director of Strategy and Research Erlanger also employed the services of Wilkins Research Services, a Chattanooga-based research and data collection company with 51 years of experience conducting community research for health care organizations and others. WRS is a member of the Market Research Association and is a Certified Women's Business Enterprise.

CHNA Process and Methods

The completion of the 2022 Erlanger CHNA followed an eight-month process conducted under the supervision of the CHNA Committee.

The assessment process began with the appointment of a core work team that included representatives of the Erlanger Planning Department and The Johnson Group. The first steps were to review prior Erlanger CHNA documents, processes, and outcomes, and the recruitment of the CHNA committee. Martin McKay, a senior strategic planner for Erlanger served as the leader of the project and committee chair.

The committee reviewed and approved a tentative timeline for the CHNA process, and a proposed outline for the CHNA document.

<u>Research</u>

Members of The Johnson Group began the research effort, collecting current data from Erlanger and from secondary sources (listed below). The research team also drafted a research questionnaire to be fielded in the Erlanger service area. The research questionnaire (included in the appendix) was fielded by Wilkins Research Services among 700 adult residents of the Erlanger service area in April and May, 2022. A total of 204 Hamilton County residents were included in the overall sample

With a sample of 700 randomly selected participants, Erlanger's research has a confidence interval of 3.7% at the 95% confidence level. For Hamilton County only, a sample of 204 yields a confidence interval of 6.86% at the 95% confidence level.

The research included a wide and representative range of ages, counties, living conditions, income levels, races, ethnicities and educational levels.

Results of the research were summarized and shared with members of the CHNA Committee and with participants in community town hall focus groups.

Community Input

Members of the CHNA committee took the lead to identify and recruit a diverse mix of community leaders and representatives of public health and allied health groups to participate in six town hall focus groups that lasted approximately two hours each. A list of all participants can be found in the appendix of this document

The six groups were as follows:

- Erlanger East (May 19)
- Erlanger Western Carolina Hospital (May 23)
- Erlanger Medical Center (May 25)
- Dodson Avenue Community Health Center (May 26)
- Children's Hospital at Erlanger (June 2)
- Erlanger Bledsoe Hospital (June 3)

Guided by facilitators from Erlanger and The Johnson Group, those in the town halls discussed a wide range of health care issues and priorities, and then prioritized them through group voting. The results of all the town hall gatherings were compiled and reported to the CHNA Committee.

Finally, the CHNA work team evaluated all the research and community input and recommended priorities and next steps for 2023 -- 2025, as described in Section H of this document. The priority recommendations were reviewed and endorsed by the CHNA committee.

The final CHNA document was submitted to the Erlanger executive leadership team, and ultimately to the Erlanger Board of Trustees for review and approval.

Information

The following sources of information were used in the development of this CHNA:

- Erlanger Health System
- Tennessee Department of Health
- U.S. Census Bureau
- Centers for Disease Control
- National Institutes of Health
- Behavioral Risk Factor Surveillance System
- U.S. Bureau of Labor Statistics
- United Way of Greater Chattanooga
- Chattanooga Area Chamber of Commerce
- University of Wisconsin Population Health Institute County Health Rankings & Roadmaps/countyhealthrankings.org
- America's Health Rankings/americashealthrankings.org
- UnitedStatesZipCodes.org

Section C: Update on 2019 Priorities

The ECHC Community Health Needs Assessment for 2019 identified several areas of need and opportunities for community health improvement. The health system made significant progress, especially in expanding primary care. Leadership and staff at Erlanger worked to make progress in all the areas described below, but in some instances had to redirect attention and resources to more immediate priorities.

The global Coronavirus pandemic that hit the U.S. in early 2020 disrupted business as usual for every health care provider in the nation. As the Chattanooga region's largest health system, Erlanger rose to the challenge and treated more COVID-19 patients than other hospitals in the region. Meeting the needs of so many critically ill people throughout 2020 and 2021 (and more still in 2022) was our greatest responsibility. Some of our 2019 planning was set aside out of necessity.

Infant Mortality

The 2019 CHNA planning team identified a small, yet serious problem related to infant mortality. Some families experienced an infant death due to inappropriate sleeping arrangements. A parent would put the sleeping child in bed with them and then tragically suffocate them while sleeping.

This problem was identified as more acute among low-income families.

The action plan described in the 2019 CHNA was to provide so-called pack'n'play sleep and play units for families that needed them, and to provide appropriate instruction.

Current Status: The pack'n'play initiative was cancelled because of the COVID-19 pandemic. However, Erlanger took action to increase awareness of the dangers of infants sleeping with parents by:

- Promoting safe sleep habits among new parents.
- Partnering with the Tennessee Department of Health and the Tennessee Hospital Association to reduce infant death in Tennessee. Children's Hospital and Erlanger East were recognized in January 2020 as a Best for Babies provider for their efforts to promote safe infant sleep practices.
- Publishing and promoting educational information through Erlanger Healthy U, the health system's health blog. The information was released in October 2020, was promoted through social media channels, was accessed by at least 319 readers.
- Earning certification as a Gold-level Safe Sleep Champion from the Cribs for Kids® National Infant Safe Sleep Initiative, a nationally recognized effort to reduce sleep-related infant death.

Access to Care

Expanding access to care, particularly primary care, is a priority need across the Erlanger service area. For the 2019 CHNA, Erlanger committed to pursuing approval for a Federally Qualified Health Center (FQHC) in Sequatchie County. Erlanger also committed to study the feasibility for a new FQHC in Red Bank, Tennessee, which is part of Hamilton County.

Current Status: The health system was not able to secure approval for an FQHC in Sequatchie County and suspended the effort. Based internal evaluations, the health system determined that a center in Red Bank was not sustainable.

Erlanger did increase the number of primary care providers available to residents of both Sequatchie County and Red Bank. Erlanger added primary care physicians and advanced-level practitioners to two primary care offices serving the Sequatchie Valley, one located in Dunlap Tennessee and the other in Pikeville, Tennessee. In addition, Erlanger completed the construction of a new medical office building to house primary care in Pikeville.

Erlanger also recruited new primary providers for Erlanger Primary Care Northshore, located in the Red Bank/White Oak community.

Community Health Collaboration

Erlanger committed to greater efforts to be proactive in collaboration with community agencies and entities inside and outside the traditional health care sphere. Specifically, Erlanger wanted to be proactive with Hamilton County area schools to provide health information and education.

Current Status: Though it was not anticipated in the 2019 CHNA, the COVID-19 pandemic demanded unprecedented levels of cooperation and collaboration between Erlanger and other health agencies such as the Hamilton County Health Department, the Tennessee Department of Health, city and county governments, regional EMS, and other regional hospitals.

Erlanger joined with traditionally competitive health providers like CHI Memorial Hospital and Parkridge Hospital to coordinate responses to the pandemic and provide information to the public through a joint task force chaired by the executive director of the Chattanooga-Hamilton County Medical Society.

Apart from the pandemic response, Erlanger also--proactively--expanded partnerships with The Howard School, an inner-city high school, to provide health education and to facilitate student interests in future healthcare careers. The result is the continued expansion of the Erlanger Institute of Healthcare and Innovation at The Howard School,

which extends student knowledge of the healthcare industry and opportunities in medicine and health care.

Over the past three years Erlanger also was proactive in the following initiatives:

- Working with the Nurse-Family Partnership to establish a new community health program for first-time moms.
- Providing prevention and treatment services for all Hamilton County Department of Education high school sports programs.
- Teamed Children's Hospital and Safe Kids Tennessee to host Safe Kids at the Zoo health and safety educational event in 2022.
- Organizing annual "Donate Life" events to promote organ donation.
- Hosting a Back to School Bash in 2021 through the Erlanger Community Health Centers. The event was designed to make sure children get needed physicals and immunizations prior to the start of school.

Childhood Obesity

Pursuing increased funding and new opportunities to address the problem of obesity among children was part of the 2019 CHNA.

Current Status: Supported in part by contributions from Kohl's Cares, Coca-Cola, Wal-Mart and the Children's Hospital Foundation, Children's Hospital at Erlanger operates the C-HEAL Center at the Kennedy Outpatient Center. C-HEAL helps physicians, families and overweight children identify, manage, and overcome co-morbidities related to obesity.

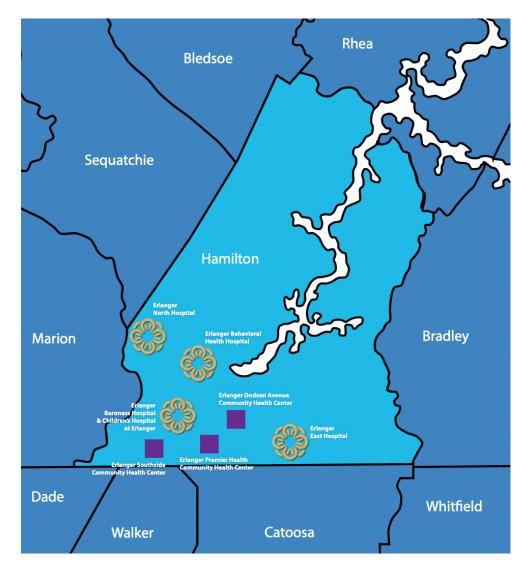
<u>Other Issues</u>

The 2019 CHNA recognized substance abuse, opioid addiction, homelessness, and inadequate transportation as community problems that affect quality of health and impact the health care system. These are major issues that affect the nation as well as the Erlanger service area.

Ultimately, even though Erlanger continues to address these issues daily on a patientby-patient basis, particularly in the emergency department and community health centers, the health system was unable to focus new resources on the issues, with one exception. Erlanger added expanded social work services in the emergency department at Erlanger Medical Center to help patients and families dealing with homelessness post-discharge.

Section D: Service Area Description

According to Census reporting, the 2021 population of Hamilton County was 374,679. The greatest concentration of the county's population lives in and around the urban areas of Chattanooga. Many of these urban zip codes are populated by families with lower incomes. This is the targeted population for Erlanger Community Health Centers.



For FY 2021, Erlanger Community Health Centers cared for 15,694 patients from 59 zip codes covering all of Hamilton County and northern Georgia. Most patients, however, came from Chattanooga in southern Hamilton County.

As the following table illustrates, over 75% of ECHC patients in 2021 came from just 11 zip codes. Only one of the 11 zip codes on the list is from Georgia: 30741, which is Rossville, an economically challenged area that connects with south Chattanooga. These 11 zip codes define ECHC's primary service area.

The table also shows that only 27% of ECHC patients presented with any type of private or employer-based insurance. Another 17% had Medicare. That means that 56% of

ECHC patients from the primary service area were on Medicaid, CHIP, or similar public insurance, or they had no insurance at all.

T 14	71- 6- 4- 4-		FY 2021	N.4	Deterrit	T.4 1
Top 11 Zip Codes	Zip Code Area Name	No Health Insurance	Medicaid/ CHIP/Other Public	Medicare	Private	Total Patients
37406	East Chattanooga	370	672	460	488	1,990
37404	East Chattanooga	534	500	280	333	1,647
37411	Brainerd	325	375	367	484	1,551
37407	South Chattanooga	526	567	153	202	1,448
37421	East Brainerd	376	271	169	444	1,260
37410	Alton Park	171	472	201	190	1,034
37412	East Ridge	309	212	100	213	834
37416	Tyner/ Harrison	160	112	158	293	723
37343	Hixson	202	132	53	187	574
37402	Downtown Chattanooga	81	201	139	61	482
30741	Rossville	158	79	68	128	433
Top 11	Zip Codes Total	3,212	3,593	2,148	3,023	11,976
	Codes Share of I ECHC Patients	72%	84%	79%	71%	75%
	LECHC Patients	4,443	4,259	2,738	4,254	15,694

Erlanger Community Health Centers Primary Service Area Patient Origin and Payer Source

Source: Erlanger Community Health Centers

The following table shows some key economic and income factors for the 11 zip code areas that supply most ECHC patients. Note that income levels and housing values in the ECHC primary service area are substantially lower than Hamilton County overall.

The table also illustrates that the primary areas served by ECHC are lower income and, with some exceptions, are predominantly home to Black/African American and other minority families.

The median ages across the ECHC service area are consistent with Hamilton County overall.

Top 11 Zip Codes	Population	Median Income	Median Home Value	Median Age	White	Black/ African American	Other Race
37406	14,627	\$27,632	\$83,400	35	17%	80%	3%
37404	13,327	\$27,878	\$96,100	33	31%	55%	14%
37411	17,587	\$36,842	\$100,100	39	36%	59%	5%
37407	8,932	\$21,870	\$56,900	30	47%	38%	5%
37421	46,228	\$54,595	\$169,500	40	73%	19%	9%
37410	3,886	\$13,575	\$59,300	31	6%	90%	4%
37412	20,951	\$38,995	\$117,000	40	84%	10%	6 %
37416	14,486	\$41,298	\$127,500	41	50%	45%	5%
37343	40,042	\$59,664	\$163,400	41	89%	5%	6 %
37402	3,917	\$9,954	\$770,800	40	31%	67%	2%
30741	29,290	\$34,728	\$89,800	40	92%	4%	2%
Hamilton	374,679	\$56,606	\$191,400	39.7	76%	19%	5%
County							

Erlanger Community Health Centers Primary Service Area Income and Race

Source: US Census Bureau, July 2021

The age profile of the ECHC service area is similar to Hamilton County overall. In the county, approximately 27% of residents are under the age of 18, while 18% are over the age of 65. The median age of Hamilton County is 39.7 years.

Hamilton County Age Profile

County	<u>0 - 5 Years</u>	<u>6 - 18 Years</u>	<u> 19 – 64 Years</u>	65+ Years
Hamilton	5.8%	20.7%	55.6%	17.9%
TN AVERAGE	5.38%	20.46%	54.52%	19.65%
Courses LIC Const	Bureau July 201	11		

Source: US Census Bureau, July 2021

Educational Attainment

According to census data, Hamilton County has the highest levels of high school graduates and college graduates within the Erlanger service area. This is not necessarily true of the ECHC service area, however. Lower incomes are often associated with lower educational attainment.

The following table shows the connection between household income and educational attainment within the ECHC primary service area. In areas like 37407 and 37402 where high school dropout rates are highest, median household income is lower.

T 44				• • •	C	
Top 11	Median	Less Than	High School	Associates	College	Advanced
Zip Codes	Income	High School	Diploma	Degree	Degree	Degree
37406	\$27,632	24%	62%	6%	5%	3%
37404	\$27,878	25%	54%	5%	12%	4%
37411	\$36,842	15%	55%	6%	15%	9%
37407	\$21,870	42%	49%	4%	4%	<1%
37421	\$54 <i>,</i> 595	11%	47%	8%	22%	12%
37410	\$13,575	29%	59%	7%	4%	1%
37412	\$38,995	14%	60%	6%	15%	5%
37416	\$41,298	12%	60%	7%	13%	8%
37343	\$59 <i>,</i> 664	11%	51%	9%	19%	11%
37402	\$9,954	29%	56%	4%	8%	4%
30741	\$34,728	23%	58%	7%	8%	4%
Hamilton	\$56,606	10%	26%	22%	22%	12%
County						

Erlanger Community Health Centers Primary Service Area Income and Educational Attainment

Sources: UnitedStatesZipCodes.org and US Census Bureau, July 2021

Census data indicate that 14.73% of families in Hamilton County have incomes below poverty levels. The rate of those in poverty are no doubt higher in the ECHC service area.

Hamilton County Income Profile

	Past 12 Months	
\$55,070	\$32,839	13.3%
\$47,109	\$24,770	14.73%
	. ,	\$47,109 \$24,770

Source: US Census Bureau, July 2021

Income levels tell just part of the economic story in the ECHC service area. The United Way of Greater Chattanooga reports that 42% of families in Hamilton County are ALICE families. ALICE stands for Asset Limited, Income Constrained, Employed--people who work and earn more than the poverty level, but who still cannot always afford the basic necessities of daily living.

Observations from Service Area Data

The Erlanger Community Health Centers service area is predominantly inner city and covering areas where economic challenges are greater. The service area is highly representative of Hamilton County's most at-risk neighborhoods.

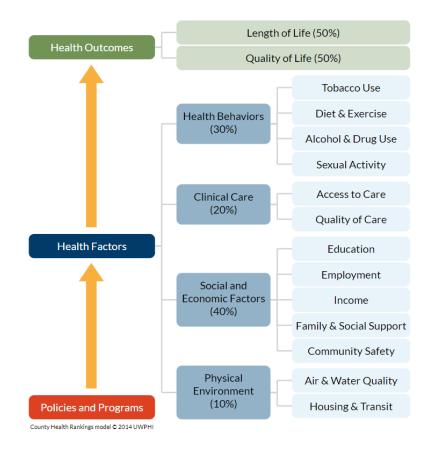
Lower income and lower levels of educational attainment are often connected to issues with health, such as metabolic disease, obesity and lack of nutrition. These are the people and the needs that are central to the ECHC core purposes.

Section E: Community Health Status

Understanding community health and identifying factors that make health better or worse is complex and cannot be restricted to just a few indicators. According to The Population Health Institute at the University of Wisconsin:

"Health is more than what happens at the doctor's office. As illustrated in the model below, a wide range of factors influence how long and how well we live from education and income to what we eat and how we move to the quality of our housing and the safety of our neighborhoods. For some people, the essential elements for a healthy life are readily available; for others, the opportunities for healthy choices are significantly limited."

The Institute publishes county health rankings based on the following model.

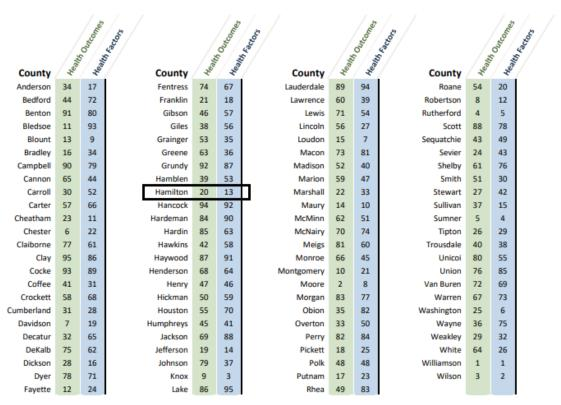


As shown in the model, the factors that influence community health include the environment, social and economic factors (**Health Factors**), and the availability of clinical resources and personal health behaviors (**Health Outcomes**). Health Outcomes are an indicator of both **Quality of Life** and **Length of Life**.

County Health Rankings

The Population Health Institute at the University of Wisconsin measures and tracks community health factors by state and by county and publishes County Health Rankings and Roadmaps at the website <u>www.countyhealthrankings.org</u>. The database includes measures of Health Factors and Health Outcomes.

The report shows that among Tennessee's 95 counties, Hamilton County ranks in the top 20 for both Health Outcomes and Health Factors.



2020 County Health Rankings for the 95 Ranked Counties in Tennessee

Source: County Health Rankings and Roadmaps, University of Wisconsin Population Health Institute; 2020 Tennessee State Reports

The tables on the following page show the incidence of key health behaviors in Hamilton County. Obesity continues to be a major issue (see page 21). Almost one in five adults (19%) continue to smoke despite years of warnings and support to help them stop.

The rate of alcohol-related driving deaths seems particularly high for Hamilton County, an urban area where traffic accidents are more frequent due to population density.

2022		
	Hamilton	TN Average
Adult Obesity	35%	37%
Physical Inactivity	28%	29%
Adult Smoking	19%	21%
Excessive Drinking	19%	17%
Alcohol-Impaired Driving Deaths	33%	23%
Teen Births per 1,000 females	23	27
Sexually Transmitted Infections Per 100,000	675.9	601.7

Hamilton County Health Issues

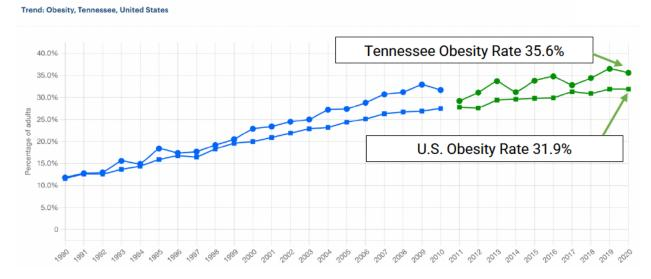
Source: County Health Rankings and Roadmaps, www.countyhealthrankings.org/2022

Teenage birth rates tend to be higher in rural counties. The incidence of STIs vary widely across the region, but appear to be more acute in Hamilton County.

Obesity

As seen in the preceding table, over a third of residents in Hamilton County are considered obese. Rates of obesity for both adults and children continue to rise nationally and in Tennessee, where the statewide average now exceeds 35%. Similar levels of adults rarely or never participate in physical activity.

Recent state-level data from the 2019 Behavioral Risk Factor Surveillance System (BRFSS) confirm the trend that adult obesity rates continue to climb. Obesity is commonly defined in these studies as a BMI of 30 or greater.



Source : America's Health Rankings. Obesity Rates. Tennessee, 2021

Disabilities and Access to Health Insurance

The Centers for Disease Control (CDC) estimates that one in four Americans is disabled. However, the age group with the highest levels of disability is the over-65, most of whom are insured through Medicare.

Disability contributes to several serious health ramifications including mobility, obesity, diabetes, heart disease and ability to provide for oneself, including the ability to provide health insurance.

Based on U.S. Census Bureau reporting, 10% of residents under age 65 in Hamilton County suffer from some type of disability. This is slightly lower than the national average, where, according to the Institute on Disability, about 11% of the under-65 are considered disabled.

The rate of persons who are without health insurance in Hamilton County--12%--is higher than the national average. According to the CDC, 11.5% of Americans under age 65 lack health insurance. Within the ECHC primary service area, 27% of adults are uninsured.

Hamilton County Key Health Factors (Persons Under 65)

County	Persons with a Disability (2016-2020)	Persons Without Health Insurance (2020)
Hamilton	10.0%	12.0%
ECHC PSA	-	27%
TN AVERAGE	15.08%	13.87%
Courses LIC Concus Duro		

Source: US Census Bureau, July 2021

Physical and Mental Health

According to the Population Health Institute at the University of Wisconsin, adults in the Erlanger service area experience five to six days a month when they are physically not well, mentally not well, or both. This compares to a statewide average of 5.1 days.

These findings line up with Erlanger's own research which showed similar results.

As seen in the following table, on average, adults in Hamilton County average 4 to 5 poor physical or mental health days a month.

Service Area Health Issues by County 2022

	Hamilton	TN Average
Poor Physical Health Days in Past 30 Days	4.4	4.5
Poor Mental Health Days in Past 30 Days	5.1	5.1

Source: County Health Rankings and Roadmaps, www.countyhealthrankings.org/2022

Access To Care

Providers of care available to treat those with physical and mental issues are concentrated in urban Hamilton County as well.

The table below shows the estimated ratio of persons in the county for every provider practicing in the county. So, in Hamilton County there is one mental health provider for every 420 people, which is better than the Tennessee average.

Ratio of Providers to Population by County 2022

	Hamilton	TN Average	
Primary Care Providers	910/1	1,400/1	
Mental Health Providers	420/1	590/1	
Source: County Health Rankings and Roadmaps, www.countyhealthrankings.org/2022			

Observations from Community Health Research

As the most populated area of southeastern Tennessee, Hamilton County enjoys many advantages over surrounding, more rural counties. Overall family income is usually higher. Access to health resources is often easier. Health outcomes are better than average compared to the rest of the state.

While many of those advantages also apply to the ECHC service area, they often apply at lower levels.

The research prompts some important observations:

- Primary care and specialty care are more available to residents of Hamilton County. However, economic factors and the lack of insurance can be barriers to care.
- Access to mental health care is also easier in Hamilton County. At the same time, lack of income and insurance is a barrier to care for many.
- The rising rates of obesity and overweight adults and children continues to be an issue in the county and in the ECHC service area.
- Reducing other risky health behaviors, such as binge drinking, drunk driving and smoking is an ongoing issue. The rate of automobile crash deaths that involve alcohol seems to be rising in Hamilton County.

Section F: Erlanger Community Health Research

To better understand potential health issues in the community, Erlanger conducted a primary research study of 700 adults from across the service area. The research was collected online using a detailed questionnaire that focused on health needs, health habits, access to care, and other meaningful health topics.

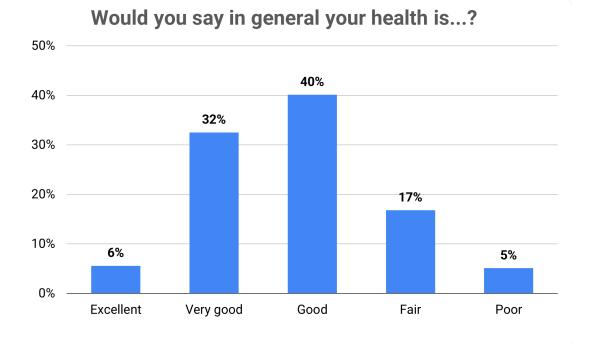
A total of 204 Hamilton County residents participated in the research, a sample size that yields a confidence interval of plus/minus 6.86% at the 95% confidence level.

The research included a wide and representative range of ages, counties, living conditions, income levels, races, ethnicities and educational levels.

Highlights of the research are provided here. A copy of the questionnaire is in the appendix of this document.

Overall Health

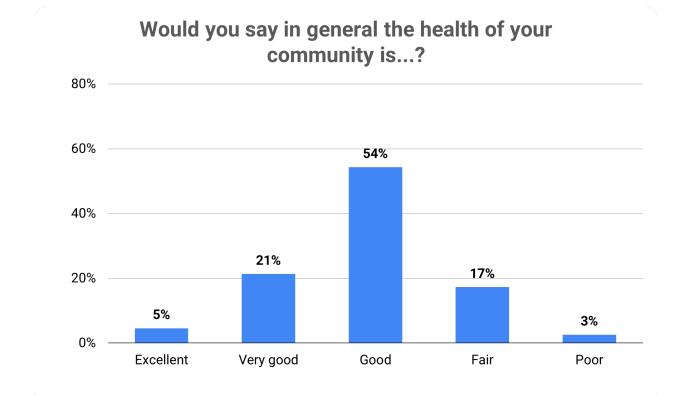
Most adults in Hamilton County feel good about their overall health. At least 78% said their health is good, very good or excellent. Only 5% said their health is poor.



Age and income have less to do with feelings of overall health than one might think. Those under the age of 35 were more likely to report their health as fair or poor than those over age 65. Those who earn more than \$100,000 were more likely to report poor health than those earning less than \$25,000. The implication seems to be that general feelings of health are tied to other factors, such as a positive attitude and healthier living habits.

Community Health

Residents of Hamilton County are more ambivalent about the health of their community, with only 26% saying the general health is excellent or very good.

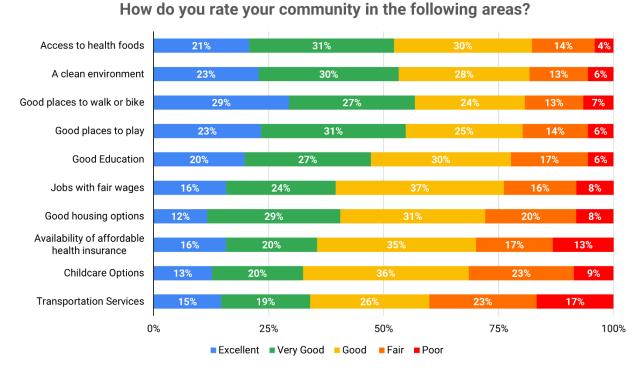


Income levels are a factor in how someone views the health of their community. Those who said they earn less than \$25,000 a year rated the health of the community lower than any other income group.

Community Health Ratings

Hamilton County residents were asked to rate their community in 10 areas that can impact health and quality of living. As can be seen in the chart below, our communities rate most favorably for good places to walk and bike and for providing a clean environment.

The areas where our communities rate lowest are transportation, childcare options, and availability of affordable health insurance. Transportation concerns are greater in rural counties.

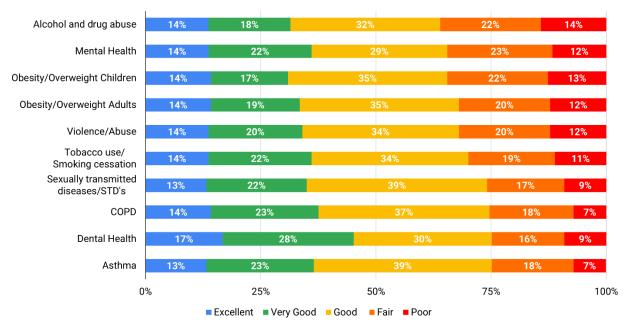


Health insurance affordability is a bigger problem among lower-income adults.

Quality of Support Services

Participants were asked to rate the quality of support services available in Hamilton County communities. The following chart shows the services they found most lacking.

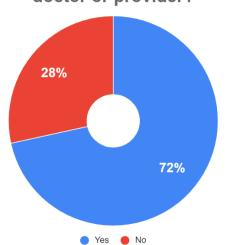
The top five areas that respondents believe are most lacking in quality of support are services for those with alcohol and drug abuse, mental health services, services for overweight children and adults, and services that address community violence.



Rate the quality of support services available in the community to meet the following needs:

Access to Care

Despite health insurance being a concern for some, most Hamilton residents said they have access to a primary care provider. Income is a barrier, however. Among those who earn less than \$25,000, about a third said they lack access to a personal doctor or health care provider.

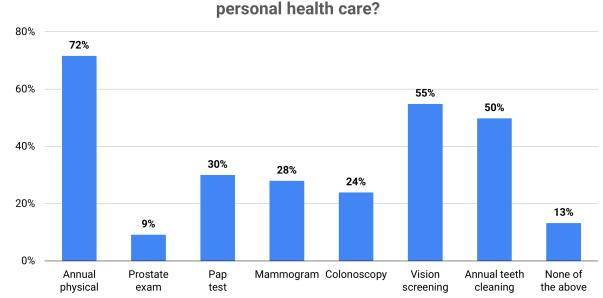


Do you have one person you think of as your personal doctor or provider?

When adults go to the doctor, they generally understand what their provider tells them and the educational handouts the doctor provides. The 9% who do not always understand tend to be those who are under age 25.



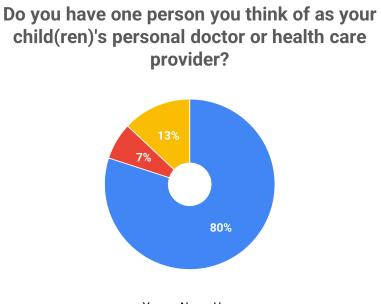
The following chart shows access to health care services that many people consider to be routine. The research shows that most people are getting an annual physical, but in other areas access is lower than it could be. Less than half of all women said a mammogram and pap test are part of their routine. Of course, some women are not the targeted age for these services. Looking only at women over age 45, it appears 89% get a mammogram.



Which of the following tests/screenings is a routine part of your personal health care?

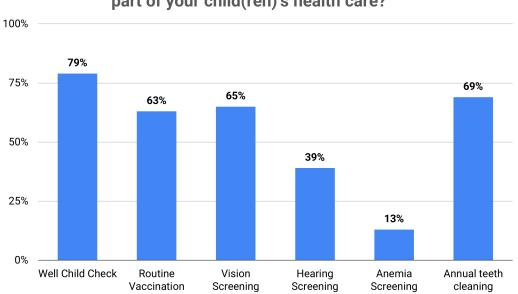
Children's Access to Care

Access to primary care is better for children than for adults. Overall, 80% said their child or children have a personal doctor. Even among the lowest income families, 82% said their children have a personal doctor or health care provider.



Yes No Unsure

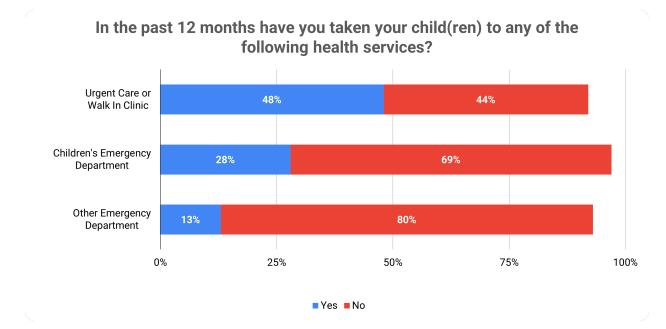
Consistent with the number of parents who said their children have a personal doctor, 79% said their child/children receive an annual well-child checkup as a routine part of their care. However, smaller numbers are reported for vaccinations and screenings.



Which of the following tests/screenings are a routine part of your child(ren)'s health care?

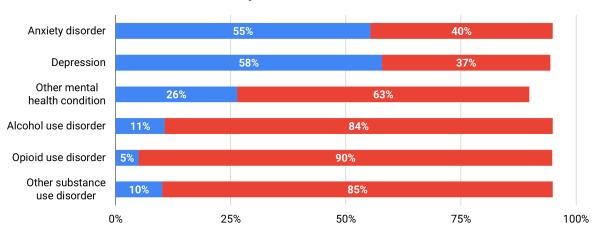
26

In addition to accessing a personal doctor and routine care, almost half of all Hamilton County parents in the research said they have taken a child to an urgent care center or walk-in clinic. Another 28% said they took their child to the emergency department at Children's Hospital at Erlanger.



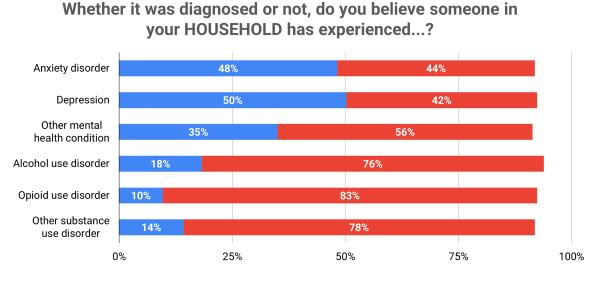
Mental Health

Over half of participants in the research feel they have struggled with some mental health issues at some time in the past. Although there might be no official diagnosis, 55% believe they have had an anxiety disorder and 58% said they have experienced depression. About 10% of respondents said they have had some type of substance misuse disorder.



Whether it was diagnosed or not, do you believe YOU have experienced...?

A similar profile emerges when participants were asked about others in their households. They were somewhat more likely to report that another person in the household has a problem with abusing alcohol.



Ves No

Most adults (62%) in Hamilton County believe they could obtain mental health services if they really needed them, but they are less sure about their ability to pay for those services. When asked how confident they are they could pay for services, only 40% agreed they could.

Isolation

Being isolated or lacking contact with others can contribute to mental health issues. In Hamilton County, most adults said they have contact with others at least one or two times per week.

The 20% who said they have contact with family or friends less than once per week tend to be younger. More adults under the age of 25 (32%) report having contact with friends or family less than once per week than those over age 65 (14%).

Those who live at lower income levels also report greater degrees of isolation.

 close to (such as talking to friends on the phone, visiting with family or friends, going to church or club meetings)?

 Less than once per week
 20%

 1 to 2 times per week
 28%

 3 to 5 times per week
 21%

30%

20%

30%

40%

How often do you see or talk to people you care about and feel

Personal Safety

5 or more times per week

0%

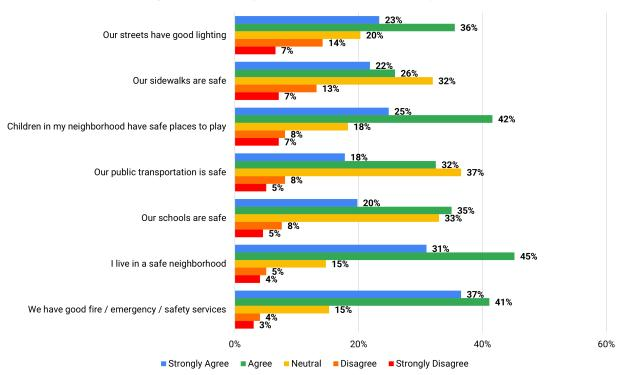
When asked if they feel physically and emotionally safe where they live, 75% said they do. Those who said they do not feel safe where they live (13%) are more likely to be female, lower income, with lower levels of education.

10%

Two thirds (67%) said that children have safe places to play. There is less confidence in schools, however, where 55% said they agree that schools are safe.

The most negative ratings were about the safety of public transportation, where 50% agreed it is safe and 50% were uncertain or negative in their responses.

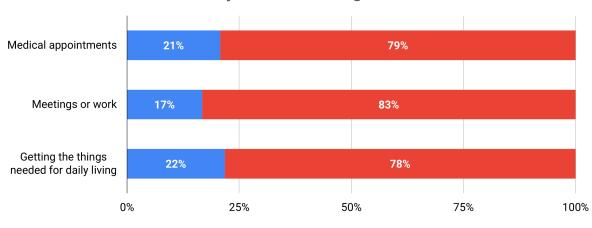
Residents expressed the highest levels of agreement about fire, police and emergency services, with 78% saying these services are good. Only 7% or less expressed any level of disagreement about fire, police and emergency services.



What is your level of agreement with the following statements?

Transportation

Getting where they need to go is a problem for some. Overall, 21% said that a lack of transportation kept them from a medical appointment. The problems are more acute among younger, lower-income women. Older adults, even those over age 75, have less problems with transportation.

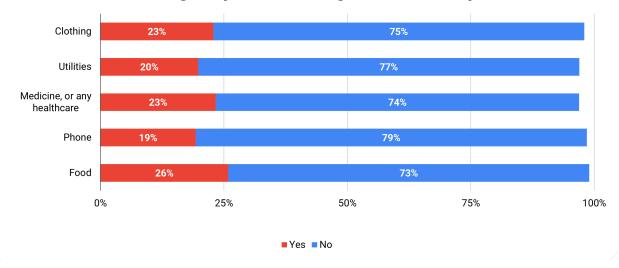


In the past year, has a lack of transportation kept you from any of the following?

Access To Basic Services

Income levels and the ability to afford basic services like food, housing and medicine are a concern to many in the service area. The research shows that about a quarter of all families in Hamilton County have struggled to fulfill basic needs from time to time.

Among those earning less than \$25,000 annually, 60% have been unable to get medicine or health care when needed at least once in the past year. Within this same lower income group, 62% have been unable to get food.



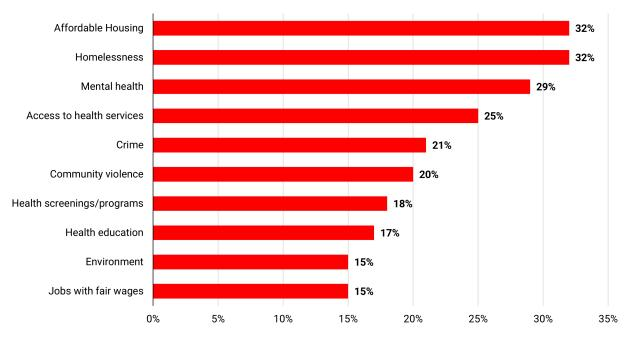
In the past 12 months have you or anyone in your family you live with been unable to get any of the following when it was really needed?

Top 10 Priorities

Near the end of the research, participants were asked to choose their top priorities that they feel should be addressed in the community. They could choose from a long list or add their own priorities. The chart on the following page shows the top 10 issues identified by the 200 Hamilton County research participants.

Not all concerns fall within the scope of Erlanger's or the ECHC historical mission. For example, housing and homelessness are the top issues facing the community, but it would require a fundamental shift in mission for Erlanger to tackle the problem directly.

However, access to health care and mental health care, and also substance abuse, are clearly within the scope of Erlanger's mission.



What are the TOP 10 PRIORITIES that you believe should be addressed in your community?

Observations from Erlanger Primary Research

The research identifies that for almost every issue there is about 20% to 25% of the Hamilton residents are struggling in some way. Most have a personal primary care provider, but about a fourth don't. Most can access health care and medicine when they need it, but about a fourth can't. About 20% feel their health is only fair or poor.

Those living in the margins tend to be those who have lower levels of education and lower levels of income, such as those living in the ECHC primary service area.

One area where those struggling are the majority appear to be the area of anxiety and depression. Over half of all respondents feel they have experienced these problems, and a similar share see others in their families dealing with these issues as well.

Section G: Community Input/Town Hall Results

Representatives of the community were invited to participate in collaborative discussion groups, or town hall discussions, focused on the community and its health care priorities. In total there were four town hall sessions involving residents of Hamilton County, each lasting about two hours. The four sessions were organized to focus on particular issues and interests related to the Erlanger Health System, with a focus on Hamilton County in particular.

- Erlanger Medical Center -- A diverse group of community leaders focused on community needs related to medical services, wellness and prevention, health education, mental health, community violence and addictions.
- Erlanger East -- This group covered a broad range of health care issues and needs and discussed the need to overcome racial inequities and the need to build trust in the health care system among people of color.
- Children's Hospital at Erlanger -- This large and diverse group had to be split into two discussion pods, but each arrived at similar conclusions. The groups focused on the special health issues related to children and parents with children, including wellness strategies, disease prevention, education, care coordination and mental health.
- Erlanger Community Health Centers -- This group focused on the needs of innercity neighborhoods, including access to care, food deserts, health education, families in crisis, mental health care and substance abuse.

A roster of all town hall participants can be found in the appendix.

Service Area Priorities

All the groups were encouraged to identify and discuss a wide range of issues and ideas. Then after discussion, the groups were asked to identify their top priorities using a facilitated group voting process.

While every issue from every group is potentially important, there are some that generated a lot of discussion in all or most of the groups. Summary descriptions of these larger issues are as follows.

Mental Health

Mental health generated more discussion than any other issue. The primary observation is that there are not enough mental health providers or sources of services within the region, especially to serve those at greatest risk-children and adolescents, the homeless, veterans, the low-income and uninsured, single parents, the elderly, and people of color.

Access to Care

Access can vary depending on where you live. In rural areas, barriers to care are more likely to be related to too few primary care and specialty care providers. Transportation is also a more acute issue for those in rural communities. Lack of health insurance is also a barrier.

In the city, where there are more providers and transportation options, financial barriers and lack of insurance are the major obstacles. Cultural barriers, such as educational differences, language, ethnicity, and racial divisions can also be more acute.

Homelessness

Addressing the needs of the homeless was a priority issue from the Erlanger CHNA in 2019. It is a complex problem that seems to be getting more acute year after year. Providing housing is outside the mission of Erlanger, but there could be creative approaches and partnerships that could address needs going forward.

Food and Nutrition

As with housing, providing food seems outside the scope of Erlanger's mission. However, there may be opportunities to address this issue consistent with Erlanger's educational purpose and Erlanger's commitment to improving population health.

Wellness and Community Health

This fits well into Erlanger's mission. The complexity here is that wellness and health issues such as obesity, diabetes, lack of fitness, tobacco use, vaping and drunk driving are difficult to address effectively and generate real results.

At-Risk Groups

Participants in each of the groups were asked to consider the people or the groups that are most at risk or the most impacted by the issues they identified. The following is a list of those most at risk as identified in the town hall meetings.

At-Risk People/Groups:

- Unemployed and uneducated, those who have difficulty navigating the healthcare system
- Those who have little education
- Healthcare illiterate
- Large families
- Single-parent homes/Single moms
- Those living in poverty
- People of color
- Those with mental health issues
- Those with borderline dementia
- Those trying to overcome a criminal record
- Families in food deserts
- Elderly with health complications
- Children exhibiting high-risk behavior
- Homeless/homeless veterans
- Disabled
- Children with working parents
- Those without transportation
- Culturally unacclimated
- Uninsured or poorly insured
- People without adequate resources
- Veterans/Individuals with PTSD or who have experienced trauma
- Members of some religious groups
- Those living a high-risk lifestyle
- ALICE* families

*ALICE: Asset Limited, Income Constrained, Employed

Town Hall Group Voting Results

The following table illustrates the top eight issues for each of the four Hamilton County focus groups, as tabulated following group voting. The issues that generated the most votes across at least four of the groups are shown in bold face. The results of ECHC voting are boxed.

	Erlanger Medical Center	Erlanger East	Children's Grp 1	Children's Grp 2	Community Health Centers
Mental Health / Substance Abuse	1	3	1	2	1
Violent Crime	2				
Access To Healthcare (Primary & Specialty Care)	3	2	3	3	
Housing / Homelessness	4	8			2
Wellness / Community Health	5		5		
Under Insured & Uninsured	6				
Transportation	7	5			3
Healthy Food Access	8			4	6
Patient Education		1			
Care / Service Coordination		4			7
Trust Of Medical & Healthcare System		6			
Children's Healthcare		7			
Adverse Childhood Experiences					
Elderly Care					
Child Daycare / Health / Safety			2	2	4
Prenatal Care			4	5	4
Social Services / Family Support			7		
Dental Care			6		
Early Learning/ Education					
Collaboration / Data Sharing				1	

Section H: Community Health Priorities 2023-2025

Based on the entire CHNA process--research, community input, and guidance from the CHNA committee--Erlanger has identified four priorities that the health system is committed to pursue in the three years ahead. These priorities are defined to represent the needs and interests of Erlanger Community Health Centers, as well as the health system overall.

Identifying these priorities was based on four main criteria:

- 1. Need. There must be a clear, documented need that is supported by data, research and community input.
- 2. Impact. Pursuit of the priority must have a meaningful impact on a significant group of people, especially those people who are defined as more at-risk in the community.
- 3. Feasibility. Our priorities must be limited to areas where Erlanger has the ability to act and make a difference.
- 4. Mission. Everything we do must be consistent with Erlanger's mission, vision and values.

The following priorities pass the test.

Expand Access to Behavioral Health Care

Mental health issues, substance abuse, dysfunctional families and adverse childhood behaviors were identified in research and in the town halls as the issue of greatest importance to the Erlanger service area. As a result, we propose to:

- Expand behavioral health treatment resources in the area, primarily through partnership with Acadia Health. Expansion opportunities include the conversion of Erlanger North Hospital to a behavioral health facility operated by Acadia, greatly expanding inpatient and outpatient treatment options available in the Chattanooga area.
- Evaluate through the University of Tennessee College of Medicine and, if feasible, pursue the launch of a new Graduate Medical Residency program in psychiatry and behavioral health. A residency program will lead to the expansion of mental health professionals to serve the Erlanger service area.

It should be noted that creating a residency program is not a quick process, and involves many participants at the table, and may take several years to bring about.

Expand Access to Primary Care and Specialty Care

Despite the successes in recent years recruiting new primary care to the Erlanger service area, there are still many communities where access can be an issue. The areas with the greatest need include, but are not limited to, rural communities where it can be difficult to provide primary care without the supporting resources of an organization like Erlanger.

There is also need to expand the availability of specialty services, especially in rural communities where Erlanger provides hospital-based services. Specific needs for specialty care identified in the town halls include women's services in Cherokee County.

The health system will work to define and update provider recruitment needs and opportunities across the service area.

Care Coordination

Every major hospital, and especially those that serve as the public, safety-net provider like Erlanger, cares for patients who present for services far more often than average. Those who come to the emergency department frequently and those who are admitted to the hospital multiple times per year for the same chronic conditions consume a great deal of resources and yet do not really get better or improve their quality of life.

The town hall focus groups identified care coordination for such patients as a priority. The intent is to improve patient care and outcomes, and at the same time potentially reduce expenses by reducing avoidable readmissions and emergency department visits.

In response to this perceived need, Erlanger will appoint a team to study best practices of similar health systems in the nation and make recommendations for a possible pilot project to test the impact of those practices at Erlanger.

In addition, Erlanger will evaluate the potential for partnering with local organizations such as Blue Cross Blue Shield of Tennessee and United Way 211, entities that have developed social services that complement and support community care coordination.

To support better care coordination for children, the leadership of Children's Hospital at Erlanger will evaluate the feasibility, purpose and desired outcomes for a children's healthcare summit, an opportunity to bring together all care providers, social services organizations and schools to focus on the particular needs and opportunities to improve community care and the overall health of children, especially those in at-risk situations.

Healthcare Literacy

The assessment indicates that some people have difficulty understanding, navigating or trusting the health care system. Those lacking in health care understanding or health literacy are often among the most at risk in the community, either because of education, income level, age, ethnicity or other factors.

A lack of healthcare literacy can lead to some serious complications, such as:

- Lack of health insurance
- Failure or inability to follow after-care instructions
- Lower vaccination rates
- Less access to preventive services
- Care avoidance
- Poor health outcomes
- Avoidable hospital readmissions
- Increased illness
- Early death

Erlanger proposes to engage in community partnerships with potential educational partners like the University of Tennessee at Chattanooga, the University of Tennessee College of Medicine, Chattanooga State, and Hamilton County Schools, as well as clinical partners like the Chattanooga/Hamilton County Medical Society, and even other health systems, to evaluate opportunities for increased health literacy education for the community.

Appendix

ERLANGER HEALTH SYSTEM Community Health Needs Assessment

Community Survey Questionnaire/Final

The Erlanger Health System is conducting a Community Health Needs Assessment. As part of our study, we are collecting information from a variety of people across our community. We invite you to share your thoughts on issues facing our community by completing the following survey.

We will use this information to better understand the greatest health needs in our community. Your participation is confidential. None of your responses will be used to identify you in any way.

Thank you for helping in this important effort.

[Begin Survey]

- 1. What is your county of residence?
 - Hamilton Bradley Grundy Marion McMinn Meigs Polk Rhea Sequatchie Bledsoe Catoosa, GA Walker, GA Dade. GA Cherokee, NC Clay, NC Graham, NC
- 2. What is your zip code?

[Enter zip code]

3. Would you say in general your health is:

Poor Fair Good Very Good Excellent

Defining Community: Think of "community" as the place where you spend the most time living, working, playing and worshiping.

4. Would you say in general the health of your community is:

Poor Fair Good Very Good Excellent

5. Using a scale of 1 to 5 where 5 means excellent and 1 means poor, how do you rate your community in the following areas?

A clean environment Good housing options Transportation services Good education Childcare options Jobs with fair wages Good places to play Good places to walk or bike Access to healthy foods Availability of affordable health insurance

6. Using a scale of 1 to 5 where 5 means excellent and 1 means poor, how do you rate your community's support for the following groups of people?

Aging adults Children Families Single parents Teens Racial and ethnic persons Veterans People whose primary language is not English Low-income individuals or families LGBTQ+ individuals People with disabilities People experiencing homelessness People with mental illness People with alcohol/drug addiction Victims of domestic violence Victims of violent crime (such as assault, rape) People with chronic disease**

**Chronic disease is defined as sickness lasting 3 months or longer, that cannot be cured by medicine. Examples include asthma, diabetes, chronic obstructive pulmonary disease (COPD).

7. Using a scale of 1 to 5 where 5 means excellent and 1 means poor, rate the quality of support services available in the community to meet the following needs:

Alcohol and drug abuse Asthma Cancer COPD COVID-19 Prevention and Treatment Dental health Diabetes Food support/Nutrition Heart disease and High Blood Pressure/Hypertension Stroke Infant care Mental health Obesity/Overweight Adults Obesity/Overweight Adults Obesity/Overweight Children Prenatal care Sexually transmitted diseases/STDs Tobacco use/Smoking cessation Violence/Abuse

8. Do you have one person you think of as your personal doctor or health care provider?

Yes No Unsure

9. When you visit your doctor/provider, do you generally understand what he/she tells you?

Yes No Unsure

10. When you visit your doctor/provider, do you generally understand the handouts given to you?

Yes No Unsure

11. Which of the following test/screenings is a routine part of your personal health care?

Check all that apply:

Annual physical Prostate exam (men only) Pap test (women only) Mammogram (women only) Colonoscopy test for colon cancer Vision screening Annual teeth cleaning None of the above

12. Now, thinking about your physical health, which includes physical illness and injury, for how many days during the past 30 days was your physical health not good?

Enter number of days: ____ None Don't know/Not sure 13. Now, thinking about your mental health, which includes stress, depression, and problems with emotions, for how many of the past 30 days was your mental health not good?

Enter number of days: ____ None Don't know/Not sure

14. Whether it was diagnosed or not, do you believe YOU have experienced ...?

Anxiety disorder	Yes	No	DK
Depression	Yes	No	DK
Other mental health condition	Yes	No	DK
Alcohol use disorder	Yes	No	DK
Opioid use disorder	Yes	No	DK
Other substance use disorder	Yes	No	DK

15. Whether it was diagnosed or not, do you believe SOMEONE IN YOUR HOUSEHOLD has experienced . . . ?

Anxiety disorder	Yes	No	DK
Depression	Yes	No	DK
Other mental health condition	Yes	No	DK
Alcohol use disorder	Yes	No	DK
Opioid use disorder	Yes	No	DK
Other substance use disorder	Yes	No	DK

What is your level of agreement with the following statement?

16. I could pay for treatment of a medical problem or illness.	SA	A	Ν	D	SD
17. I could pay for treatment of a mental health illness or substance abuse disorder.	SA	A	N	D	SD

18. In the past year, have you or any family member you live with been unable to get any of the following when it was really needed?

Clothing	Yes	No	DK
Utilities	Yes	No	DK
Medicine, or any health care	Yes	No	DK
Phone	Yes	No	DK
Food	Yes	No	DK
Other [Describe]			

19. In the past year, has a lack of transportation kept you from any of the following?

Medical appointments	Yes	No	DK
Meetings or work	Yes	No	DK
Getting the things needed for daily living	Yes	No	DK

20. How often do you see or talk to people you care about and feel close to (such as talking to friends on the phone, visiting with family or friends, going to church or club meetings).

Less than once per week 1 to 2 times per week 3 to 5 times per week 5 or more times per week

21. Do you feel physically and emotionally safe where you currently live?

Yes No Unsure

22. What is your level of agreement with the following statements?

l live in a safe neighborhood	SA	Α	Ν	D	SD
Children in my neighborhood have safe places to play	SA	Α	Ν	D	SD
Our schools are safe	SA	Α	Ν	D	SD
Our streets have good lighting	SA	Α	Ν	D	SD
Our sidewalks are safe	SA	Α	Ν	D	SD
Our public transportation is safe	SA	Α	Ν	D	SD
We have good fire/emergency/safety services	SA	Α	Ν	D	SD

23. Do you have children under the age of 18 living in your home?

[If so, ask the following]

24. Do you have one person you think of as your child(ren)'s personal doctor or health care provider?

Yes No Unsure

25. Which of the following tests/screenings are a routine part of your child(ren)'s health care?

[Check all that apply]

Well Child Check Routine Vaccination Vision Screening Hearing Screening Anemia Screening Annual teeth cleaning

26. In the past 12 months have you taken your child(ren) to any of the following health services?

26.1 Urgent Care or Walk In Clinic

Yes No Unsure

26.2 Children's Emergency Department

Yes No Unsure

26.3 Other Emergency Department

Yes No Unsure

27. Choose your TOP 5 PRIORITIES that you believe should be addressed in your community. If you have priorities not on the list, you may add them where indicated.

Choose up to 5, including those you add

[Do not read list]

Access to social services (such as SNAP, WIC, etc.) Access to health services Cancer Child abuse Community violence (assault, rape, robbery, etc.) COVID-19 prevention Crime Dental health Diabetes Domestic abuse Environment (air, water, litter) Food insecurity Health education Health screenings/programs Heart disease/Stroke Homelessness Affordable Housing Infant Health Jobs with fair wages LGBTQ+ Issues Mental health Obesity/Chronic disease related to obesity People whose primary language is not English People with disabilities Places to play

Race relations/Ethnic relations Teen pregnancy Tobacco use Transportation services Safety Senior health Sexually transmitted diseases (including HIV/AIDS) Substance abuse (alcohol and drugs)

Other Priorities. [Please specify

]

Demographics

Please help us understand and apply our research by answering the following questions. *Remember, your responses will NOT be used to identify you in any way.*

D1. How do you identify your gender?

Female Male Non-Binary Prefer to self-describe/Prefer not to answer

D2. Which of the following groups represents your age?

18 to 24 25 to 39 40 to 54 55 to 64 65 to 74 75 and older Prefer not to answer

D3. Choose the group that best represents you.

American Indian or Alaskan Native Asian White, Non-Hispanic Black or African American Native Hawaiian or Other Pacific Islander White

Prefer to self-describe [Prefer not to answer]

D4. Are you Hispanic, Latino or Spanish origin?

Yes No Unsure Refused

D5. What is your living situation?

Check all that apply

I own my home I rent my home I live with family or friends I live in temporary housing (such as a shelter, hotel, motel, transitional housing) I am homeless Other/Prefer not to answer

D6. Are you . . . ?

Check all that apply

Married Single Divorced/Separated Widowed Partnered Other/Prefer not to answer

D7. Which of the following best describes you?

Working full time Working part time Not working, looking for work Not working, not looking for work Disabled, not able to work Retired A student, working A student, not working

D8. How do you usually pay for health services?

Private insurance (through an employer or personal purchase) Medicare Medicaid Military or Veterans Benefits Pay Cash/Uninsured Other [_____]

D9. What is your highest grade or year of school you completed?

Less than high school diploma High school diploma or GED Technical school certificate/graduate Some college, no degree Two-year college degree Four-year college degree Post-graduate study/degree Professional degree

D10. Approximately how much is your total combined household income?

\$0 to \$24,999 \$25,000 to \$49,999 \$50,000 to \$74,999 \$75,000 to \$99,999 \$100,000 or more

D11. Do you work providing health care or medical care?

D11.A. [If yes]

Do you work for the Erlanger Health System?

Please use the space below to share any ideas to help Erlanger Health System meet the needs of the community.

[Insert text box]

Thank you!

Town Hall Participants

Erlanger East - Thursday, May 19, 2022

Monica Jones, MD Cynthia Johnson Julia Friedman Silvia McCray Skye Clayton Rachel Coffee Ternae Jordan Libby Winks Shanna Winks Bill Clossin Martin McKay Brandon Gibson Amanda Dermott Bill Stiles

Erlanger Medical Center - Wednesday, May 25, 2022

Daniel Lamsey Shannon Stephenson Zac McCullough Chuck Alsobrook Tara Konrad Jennifer Fritts Steve Henson Carleena Angwin Janie Burley Chassity Shaw Elizabeth Culler, MD Steve Burkett Meredith O'Keefe Steven Fox, MD Sondra McGinnis Elizabeth Appling Carol Talerico Felicia Wessen Laura Navarro Martin McKay Brandon Gibson Amanda Dermott **Bill Stiles**

Dodson Avenue Community Health Center - Thursday, May 26

Lashala Letisia, Garcia Sanchez Victoria Jocsing Veronica Peoples Emma Bowling Taneka Albert Nikki Miller Aleeta Rivers Martin McKay Amanda Dermott Brandon Gibson Bill Stiles

Erlanger Western Carolina - Wednesday, June 1, 2022

Tom O'Brien Todd Goins David Badger Sara Wilson Beth Booth Tim Radford Jessica Orton/Mariano Robin Caldwell Danny Clayton Doug Vuick Sam Davis Paul Worley Jenni Irwin Latesha Wiggins Kristen Shuler Diana Bowleg-Swan Monique Matheny Amanda Berry **Teresa Bowleg** Wesley Phillips Martin McKay Brandon Gibson Bill Stiles

Children's Hospital - June 2, 2022

Andrea Goins Carmen Hutson Celeste Murphy Heather Hicks Jeffrey Bennett, Dr. Judge Rob Philyaw Justin Robertson Karitsa Jones Katy Spurlock Kelyse Mauldin Kristen McCallie Luise Vincent Marissa Moyers Ruben Muriente Sabrina Novak Shawn Kurrelmeier-Lee Stacy Lightfoot Y Matthews Lesley Scearce Pam Smith Ellen Dowling Laura Navarro Maranda Clark Martin McKay Steve Burkett Brandon Gibson Mandy Dermott Charles Woods, MD Bill Stiles

Erlanger Bledsoe - Friday, June 3, 2022

Michelle Rains Molli Sells Tallent Jo Ann Britt Ginger Housley Jan Frechette Rhonda Sills Dr. Andrew Smith Lola Sells Stephanie Boynton Brenda S. Reece Martin McKay Brandon Gibson Bill Stiles